

Managing Consumer Anger and Consumer Forgiveness through Service Recovery Strategy in Transportation Sector

Sabahat Gul*1, Adnan Saeed2

*1MS Scholar, UCP Business School, University of Central Punjab, Lahore, Punjab, Pakistan. 2PhD Scholar, UCP Business School, University of Central Punjab, Lahore, Punjab, Pakistan.

Corresponding author: sabanoman4642@gmail.com

Keywords: Service Failure Severity, Service Recovery Strategy, Consumer Anger, Consumer Forgiveness, Brand Switching Intention

DOI No:

https://doi.org/10.56976/rjsi.v6i 2.227

The aim of current study was to explore how service failure severity and consumer anger impact on consumer forgiveness. Additionally, this study also empirically investigates the correlation of the consumer forgiveness, recovery strategy and their outcomes. Data figures was composed from 250 commuters of organized bus services. A survey technique was employed for data gathering from the travellers of organized bus services. AMOS (SPSS) 21 was used to statistically analyze the data. The results of this study reveal that service failure severity and consumer anger have significantly negative related to consumer forgiveness and apology as effective recovery strategy was led more to consumer forgiveness. This research solely emphases on one company as one of the limitations of this research that may influence the results presented in this study. This study is limited to empirically test the direct relationship with consumer forgiveness. The current study used non-probability sampling techniques, which cannot describe all the population in Lahore. Service failure severity decreases the willingness of forgiveness and the service providers should verify all factors towards the severity of services. Most importantly, this study revealed the recovery strategy towards consumer forgiveness.



1. Introduction

The transportation sector is the most growing sector that connects different people from different cultures and also connects different businesses in the world (Olowogbon et al., 2024). As an increase in the number of passengers, the world road transport organization aims to provide a high quality of services to passengers especially in the rural area (Katamadze & Katamadze, 2023). Competition in the transportation sector is increased as the demand for public transportation is increased but it can lead to more complexity than make it difficult to overcome the worse situation(Hamzah et al., 2023). Customers are more interested to establish a relationship with those service providers that best meet their expectations (Kim et al., 2023).

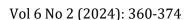
Service failure is not acceptable (Harrison-Walker, 2019a). Customers are not interested in service failure severity from service providers because the severity of service failure generates negative emotions (Qiu et al., 2023). However, the severity of service failure has not the same effect on consumer forgiveness and why customer forgives are not clear (Filho et al., 2023). Previous studies have been found that service failure severity has linked with consumer forgiveness (Özdemir, 2023). Studies also emphasizing the importance of the critical role of consumer forgiveness in the domain of marketing (Filho et al., 2023; Riaz & Khan, 2016a). The service recovery strategy is an action taken by service providers after the severity of service failure to reestablish and restore the relationship with customers (Çelik, Özkan Tektaş, & Kavak, 2024). To retain the customers, effective recovery strategies made a positive effect on the perceptions of customers and their switching intentions might be reduced (Harrison-Walker, 2019a).

The objective of the current study is to investigate those factors which minimize the dissatisfaction from the service provider and increase the chance of consumer forgiveness by adopting different effective service recovery strategies. In a service organization, the satisfaction of customers is a very important consideration. Pakistan's transportation sector is facing comfort ability, cleanliness, service quality, and delay timing problems. Paying intention to service recovery strategies will fix the problems. This research will examine the relationship of service failure severity and consume forgiveness in-service failure context.

2. Literature Review

2.1 Service Failure Severity

Sivakumar explains service failure severity as when the service delivery does not meet the expectation of customers then the occurrence of service failure (Abdo et al., 2024; de Mesquita et al., 2023). Hess gives another definition of service failure severity and referred to it as the intensity of loss that customers bear after service delivery (Tan et al., 2024). Singhal et al. (2013) discussed that customer perception towards loss will greater when service failure more severe hence there are high possibilities of different responses of customers in the situation when they faced similar failures, for example, a person ready to attend a business meeting but the flight is delayed; the





consumer missed his/her important meeting, it will be a severe failure than those consumers whose flight delay and they do not go to attending a meeting(Riaz & Khan, 2016a; Wardley, 2022).

Due to the service failure a customer may act in three different actions i.e publicly act, private action or forgive means no action so publicly act means a customer involve any legal party or institution, private action referred as a customer have no desire to stay with the service provider and will spread negative word of the mouth whereas the no action means a customer forgive the service provider and will not willing to do ant action against the service provider (Bakar et al., 2019; Sengupta et al., 2024).

2.2 Consumer Anger

He and Harris (2014)define anger as the common emotional reaction of service failure severity(Antonetti & Baghi, 2024). Funches define it as an emotional reaction from the customer's loss due to the harm and unfair experiences of any services products by customers (Funches, 2016; Septianto et al., 2020). Although the concept of anger has been considered more in psychology as compared to in the field of marketing whereas the researchers related to the academics contradict that how this negative emotion can affect the relationship between customer and service provider (Antonetti, 2016; Antonetti & Baghi, 2024).

Anger has two components: it is considered that failure is serious and the customer wants that service provider should suffer, consider these two components anger has three function –i.e firstly it can a signal of wrongdoing, secondly against the service failure it can become a reason to take some actions and finally it is signal for others to prevent the service failure in future (Degerman, 2020). The reason that cause of anger is the dissatisfaction towards to accomplished goal that related to the service or product which show the complaint and feelings of dislike and customer switch to another brand and it forces the service provider to take action regardings the complaint of the customer (Antonetti et al., 2020; Sung & Yih, 2019).

2.3 Service Recovery Strategies

Gronroos suggested that service providers take some action after service failure as consumer's expectation related to the services does not match the delivered (Grönroos, 2007; Harrison-Walker, 2019a). The paradox of service recovery has importance with the condition that the customer becomes more satisfied after service recovery than those who have not such failure experience (Soares & Proença, 2015; Yunus, 2023). Previous studies suggested that after service failure, customers have feelings of injustice and they expect to restore the feelings of justice (Suri et al., 2019). The service failure which may cause cost or material damage to the customer might increase the need for recovery strategies like empathy and continuous concern whereas for the customer who responds to emotions like anger immediate correction and apologies recovery strategies can be adopted (Bakar et al., 2019).

Kenny (1988) identified the recovery strategies into two types i.e Physical and psychological recovery strategy and Smith et al. (1999) review these and suggested two categories





of compensation that are physical compensation and psychological compensation (Tsai et al., 2014; Wang et al., 2023). Additionally, numerous researchers suggested three types of recovery strategies like compensation, apology, and hybrid (both apology and compensation) adopted by service providers (Bakar et al., 2019).

2.4 Apology

Tedeschi, Norman, and Schlenker (1985) define apology as the way to handle the complaints of customers as service providers take responsibility for wrongdoing and having feelings of regret. Scher and Darley (1997) identified that apology has four components; regret, take responsibility, acknowledge the service failure, and promise for self-control and tolerance (Radu et al., 2019). Historically, the apology has been considered as a dichotomous phenomenon, either it is absent or present while it is considered to be clear that an effective statement by the service provider has a positive influence on the reputation of the service provider but it is less clear which type of apology will effect on the customer after service failure (Kennedy & Guzmán, 2021; Tsarenko & Tojib, 2015). Hearit (2006)suggested that for an effective apology, the following five components are very important; sincerity, seek for forgiveness, truthfulness, all stakeholders should be considered, accept the wrongdoing(Youk & Park, 2023).

2.5 Brand Switching Intention

Many researchers defined brand switching intention in different ways. For instance, brand switching intention is defined as customers have the choice to choose alternative service providers by replacing the earlier service providers (Banik et al., 2022; Bansal & Taylor, 1999). Kim viewed differently the switching intention of customers and referred to it as the contrast of consumer loyalty because customers transfer their current transactions to the competitors of particular service providers (Kim, 2019). In the context of the service industry the earliest work of brand switching intention accomplished by Keaveney (1995), she indicated 800 observations that were critical and caused for switching intention then categorized them into eight factors and these are "pricing", "inconvenience", "core service failure", "response to service failure", "competition", "ethical problem" and "involuntary switching" "core service failure" and "service encounter" is considered as the important reasons (Riaz & Khan, 2016b).

A consumer quit a particular brand or service due to some reason and doesn't want to establish a further relationship with the service provider and consumers may prefer their competitors because his experience for the previous service provider was not good for example, a consumer does not want to repurchase or to avail services from those service providers that were not able to fulfill their expectation so second time a customer switch to competitors (Shimul et al., 2024; Wu & Cheng, 2018).

2.6 Consumer Forgiveness

In the literature of marketing, (Grégoire et al., 2019) defined it as someone's internal action that reduced the negative feelings and generates positive emotions towards the offender who





hurts(Tsarenko et al., 2019). Gray et al. (2007) also defined consumer forgiveness as negative feelings of someone decreased through the action of forgiveness (Hur & Jang, 2019).

The original concept of forgiveness linked with humankind and religion, many studies like Harrison-Walker (2019a) discussed that it transforms negative feelings into positive. In addition, forgiveness motivates positive feelings, when customers forgive the service provider then customers minimize they are harmful feelings towards the service provider so the customer wants to restore their relationship with the service provider and have less willingness to switch (Rashid et al., 2023; Jaroenwanit & Chueabunko, 2015). Shih and Heng-Chiang (2020) also suggested that forgiveness is a psychological process in which customers relate themselves to the service providers as it is a coping mechanism that can help to decrease the negative emotions towards service providers and also help to restore the relationship with service providers and customer intention to switch might be less. Service failure severity is a stressful situation and an individual engage in a coping mechanism to reduce the stress. Consumer forgiveness is considered a coping mechanism that reduced stress and customers become satisfied (Tsarenko et al., 2019).

2.7 Research Model and Hypotheses

2.8 Research Model

This research includes independent variables which are service failure severity, anger, apology, compensation, and voice. The brand switching intention is the dependent variable. This study is also focused on the relationship of service recovery strategies and consumer forgiveness which will apply to the entire model in the form of three recovery strategies.

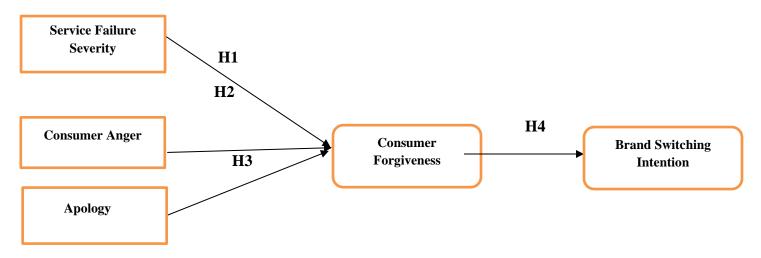


Figure-No 1: Conceptual Framework



2.9 Hypotheses

2.10 Relationship Between Service Failure Severity and Consumer Forgiveness

Customers who perceived that service failure is more severe, are less willing to forgive their service providers as their expectations cannot meet (Hassey, 2019). Due to the severity of service failure, the customer thinks that the service provider is very malicious so the customer becomes angry and a customer believe that the service provider should take responsibility for the service failure hence the customer is less willing to forgive the service provider and switch to another service provider (Grégoire et al., 2019). So it is proposed that

H1: There will be a negative relationship between service failure severity and consumer forgiveness.

2.11 Relationship Between Consumer Anger and Consumer Forgiveness

Researchers Sakulsinlapakorn and Zhang (2019) suggested that anger is the basic emotion of human beings that resulted from the imbalance external environment as service failure severity cause of major inconvenience for customers and they have emotional reactions of service failure so customers negative reaction such as anger expose that customer refuse the service provider. when customers identified the service failure severity, they feel negative emotions anger is high towards the transgression (J.-H. Kim, 2019).

H2: Consumer anger is negatively related to consumer forgiveness.

2.12 Relationship Between Apology and Consumer Forgiveness

Apology compensates the customer psychology and helps to reduce the negative feelings of anger and it has an effect on the consumer behavior towards the service providers and it is an immediate recovery strategy to facilitate the angry person and dissatisfaction converted into satisfaction so the consumer is willing to forgive the service providers (Bakar et al., 2019).

H3: Apology will positively affect consumer forgiveness.

2.13 Relationship Between Consumer Forgiveness and Brand Switching Intention

Customers will respond to service failure by showing negative emotions or avoid the offenders as customers have high expectations from the service providers and when these expectations are not fulfilled customers become disturbed so customers do not forgive the offenders hence the customers will not willing to maintain the relationships with service providers and switch the services (Nordgren, Pärson, & Hyllstam, 2017; Shimul et al., 2024).

Therefore we hypothesized that

H4: There will be a negative relationship between consumer forgiveness and brand switching intention.



3. Research Methodology

The primary objective of this research to explore the rich concept of consumer forgiveness about service failure severity, negative emotion, and effective service recovery strategies in organized bus transport. To fulfill this objective, the existing study is supposed to investigate the relationships between service failure severities, brand switching intention, and consumer forgiveness.

3.1 Survey Instrument

Based on the past studies, we selected all items that we considered appropriate for this present study. For measurement brand, switching intention and service failure severity were adapted (Tsarenko & Tojib, 2012). For consumer forgiveness, fourteen items scales were adapted to measure three dimensions of consumer forgiveness (Harrison-Walker, 2019a; Tsarenko & Tojib, 2012). For measurement of consumer anger, the three items scale was adapted from (Bonifield & Cole, 2007). Eighteen items scale was adapted to measure service recovery strategies, a multidimensional construct from the study of (Harrison-Walker, 2019a). All items were measured using a Likert-type scale ranging from 1=Strongly Disagree to 5=Strongly Agree.

3.2 Population and Data Collection

The target population of this current study is the customers of the road transportation of Pakistan that are using the bus services which are operating in the country. Data (n=250) was collected from the individual customer who is using the bus services. Passengers of the bus services were selected for the survey. The majority of the sample was the 55.2 percent master's degree holders female, with a mean age of 22 years. The service failure includes comfortability, cleanliness, service quality, and delay timing in the transportation sector of Pakistan.

3.3 Sampling Technique and Data Collection Strategies

The current study will consider the convenience sampling technique which is non-probability sampling. The survey technique was used for data collection from the commuters which are primary data. This study was used also an online survey and invite respondents through Whatsapp and Messenger so they can participate in this survey through Google Doc Form.

4. Data Analysis

The validity of the instrument refers to the relevance of all measurements (Hair Jr, Matthews, Matthews, & Sarstedt, 2017). First of all face validity of the instrument was checked. To accomplish this criterion the instrument of this study was checked by experts including the supervisor. After incorporating their recommendations, the final instrument was developed for this research. Measure the reliability and construct validity, evaluated the confirmatory factor analysis (CFA) using AMOS. Then structural equation analysis performed to exam the hypotheses empirically.



The model showed fit indices with data ($X \ 2/Df = 3.70$ Tucker-Lewis index (TLI) = ..903; confirmatory fit index (CFI) = .909; ; root mean square error of approximation (RMSEA) = .104; incremental fit index (IFI) = .909). Results show that $X \ 2/Df$ is good and less than 5.0, similarly, RMSEA is also good and greater than 0.05. Regarding CFI, TLI, and IFI they have improved from our previous model and above the threshold of 0.90 hence attesting the model to be a good fit.

Using the (Fornell & Larcker, 1981) method, discriminant validity has been tested. The bold values in the table 3 shown in diagonal are representing the convergent validities i.e. AVEs. The values in the columns are representing the inter-item correlations that are called discriminant validities when compared to AVE's. The bold values in the last column represent the internal consistency reliability. The seven constructs show high internal consistency and all are above the suggested value of 0.7 (Lahdenperä, Wrigh & Kyngäs, 2003). The AVE values for all variables are higher as compared to discriminant validities. The AVE values for all variables are more than 0.50.

The correlation values between the constructs of service failure severity, consumer anger, brand switching intention, apology, compensation, and voice were within the acceptable limit, hence supporting the discriminant validity of the variables (Kline,2011). The values for AVE for each variable were more than the correlation values between the given variables; hence it supports the convergent and discriminant validity (Fornell & Larcker,1981).

CF SF **SWI** Variables Anger Apology A 0.764 SF 0.85 0.709 **Consumer Anger** 0.412 0.65 0.749 CF 0.234 0.363 0.94 0.816 **Brand SWI** 0.344 0.467 0.587 0.92 0.764 Apology 0.409 0.357 0.379 0.342 0.96

Table No 3: Correlation

4.1 Path Model

The model showed fit indices with data ($X^2/Df = 3.70$ Tucker-Lewis index (TLI) = ..903; confirmatory fit index (CFI) = .909; ; root mean square error of approximation (RMSEA) = .104; incremental fit index (IFI) = .909). Results show that X^2/Df is good and less than 5.0, similarly, RMSEA is also good and greater than 0.05. Regarding CFI, TLI, and IFI they have improved from our previous model and above the threshold of 0.90 hence attesting the model to be a good fit. Next, we assessed the paths of the model. These results are summarized in Table 4.



Table No 4: Path Model Results

H No.	Hypothesis	P	Conclusion
H1	Service failure severity → Consumer forgiveness	0.002	Supported
H2	Consumer anger → consumer forgiveness	0.001	Supported
Н3	Apology → consumer forgiveness.	0.002	Supported
H4	Consumer forgiveness → Brand switching intention	0.002	Supported

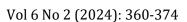
The above table shows that service failure severity has a significant and negative impact on consumer forgiveness with a p-value less than 0.05 i.e. .002, hence hypothesis H1 is supported. The results also show that consumer anger has also a significant and negative effect on brand attitude with a p-value of 0.001; hence hypothesis H2 is also supported. Apology as recovery strategy has a significant and positive effect on consumer forgiveness with p-value 0.002 hence hypothesis H3 is also supported. Consumer forgiveness has a significant and negative impact on brand switching intention with p-value 0.002, hence supporting hypothesis H4.

Results show that all proposed hypothesis in this research is supported as the p values for all relationships is below the standard 0.05.

4.2 Discussion

The purpose of this study was to examine the effect of service failure severity and consumer anger towards consumer forgiveness in the organized bus transportation sector in Lahore. This study represents the first attempt to examine the relationship of service recovery strategies service failure severity and consumer anger with consumer forgiveness. One key contribution of this research is that our findings enrich the knowledge of consumer forgiveness and brand switching intention by incorporating an effective recovery strategy. Theoretically, this research is supported the service failure severity leads to less consumer forgiveness. The switching intention of customers is when the customers switch to other brands that are caused by the dissatisfaction of service failure (Lin & Chou, 2022). It can be serious for the relationship of the service provider with the customer because intention leads to action (Riaz & Khan, 2016c). Researchers also discussed that effective recovery strategies are a very important task to retain the customers for a service provider (Harrison-Walker, 2019b).

Ultimately, the goal of the recovery strategies is to restore the relationship with customers by the service provider such that the consumer will not engage in the brand switching intention. Understand the recovery mechanism with service failure severity and consumer anger, recovery strategies leads to a positive outcome.





Once the service providers acknowledge the importance of forgiveness to attain their desired outcomes, the next step is to recognize the best way to earn consumer forgiveness. The current study suggested that Apology is important recovery strategies.

The current study suggests that the observed sector manages and handles the complaints in the correct terms. The recovery strategy process after a service failure is very important to the business. The organized bus transportation sector also can improve its service system by verifying set the standard of service quality to prevent service failure.

5. Conclusion

Although organizational researchers have conducted an extensive study on consumer forgiveness and recovery strategies in recent decades, limited literature exists to explain the more critical role of consumer forgiveness with service recovery strategies. This study is an attempt to develop an integrated framework that explore the relationship of service failure severity, negative emotions recovery strategy and consumer forgiveness. The research intends to significantly contribution in the existing literature in this field. Specifically, this research develops the understanding of consumer forgiveness by investigate its relationships with service failure severity, consumer anger, recovery strategy, and commuters' switching intention to competitors.

5.1 Limitations

Overall hypothesized and a theoretical model was tested for transportation sectors altogether having 250 respondent's data and the results were significant. It has found that consumer anger also significantly negative related to consumer forgiveness. The most important effective recovery strategy requires the right strategy which is implemented in the organizational setting. All businesses want customers to let go of negative emotions and feelings and make them able to restore their relationships. So the implementation of right and effective recovery strategies is important to overcome the loss of business.

The current study has a variety of limitations. This research only focuses on one company as one of the limitations of this research that may influence the results presented in this study. The current study limited to empirically test the direct relationship with consumer forgiveness. This research used non-probability sampling techniques, which cannot describe all the population in Lahore.

5.2 Future Research

Future research is needed to check the mediating effect of consumer forgiveness between service recovery strategies and brand switching intention. It is also can use a probability sampling technique to ensure that the sampling is referred to all populations in Lahore and increased the number of respondents with diverse areas. Although the current study also investigates the apology the common service recovery strategies, in the future need to explore more recovery strategies to promote consumer forgiveness.



6. References

Abd Rashid, Muhammad Hafiz, Hamzah, Muhammad Iskandar, Muhamat, Amirul Afif, Mansor, Aida Azlina, & Hasanordin, Rahayu. (2023). Forgive and Forget: Can Brand Transgression Lead to Behavioral Intention? *Interdisciplinary Journal of Management Studies (Formerly known as Iranian Journal of Management Studies)*, 16(4), 973-988.

Abdo, Maha Saied, Elsharnouby, Mohamed H, & Mahran, Amira Fouad Ahmed. (2024). The role of customer's engagement in service recovery. *The Service Industries Journal*, 1-40.

Antonetti, Paolo. (2016). Consumer anger: a label in search of meaning. *European Journal of Marketing*.

Antonetti, Paolo, & Baghi, Ilaria. (2024). Who can afford to blame? Sender effects in blame-shifting crisis communications. *European Journal of Marketing*.

Antonetti, Paolo, Crisafulli, Benedetta, & Katsikeas, Constantine S. (2020). Does it really hurt? Making sense of varieties of anger. *Psychology & Marketing*, *37*(11), 1465-1483.

Bakar, Resekiani Mas, Hidayati, Nurul, & Giffani, Inastuti Retno. (2019). Apology and compensation strategy on customer forgiveness and negative word of mouth. *Jurnal Manajemen dan Kewirausahaan*, 21(1), 41-50.

Banik, Shanta, Gao, Yongqiang, & Rabbanee, Fazlul K. (2022). Status demotion in hierarchical loyalty programs and customers' revenge and avoidance intentions. *European Journal of Marketing*, 56(1), 1-30.

Bansal, Harvir S, & Taylor, Shirley F. (1999). The service provider switching model (spsm) a model of consumer switching behavior in the services industry. *Journal of service Research*, 2(2), 200-218.

Bonifield, Carolyn, & Cole, Catherine. (2007). Affective responses to service failure: Anger, regret, and retaliatory versus conciliatory responses. *Marketing Letters*, 18(1), 85-99.

Çelik, Süleyman, Özkan Tektaş, Öznur, & Kavak, Bahtışen. (2024). The effect of service recovery on socially distant third-party customers: an experimental research on emotions, forgiveness, repatronage intention and WoM. *Journal of Service Theory and Practice*.

de Mesquita, Jose Marcos Carvalho, Shin, Hyunju, Urdan, Andre Torres, & Pimenta, Marco Tulio Campos. (2023). Measuring the intention-behavior gap in service failure and recovery: the moderating roles of failure severity and service recovery satisfaction. *European Journal of Marketing*, 57(7), 1826-1853.

Degerman, Dan. (2020). The political is medical now: COVID-19, medicalization and political theory. *Theory & Event*, 23(5), S-61-S-75.

Filho, Cid Gonçalves, Kiefer, Kip, Fetscherin, Marc, Blandina, Alexander, Rocha, Marcelo Nacif, & Monteiro, Plínio Rafael Reis. (2023). The effects of brand relationships on justice perceptions in service recovery. *Journal of Consumer Marketing*, 40(3), 315-327.

Funches, Venessa. (2016). A model of consumer anger. *Journal of Marketing Management*, 4(1), 31-42.



Gray, K, Wegner, DM, Baumeister, RF, & Vohs, KD. (2007). Apparent mental causation. *Encyclopedia of social psychology*.

Grégoire, Yany, Legoux, Renaud, Tripp, Thomas M, Radanielina-Hita, Marie-Louise, Joireman, Jeffrey, & Rotman, Jeffrey D. (2019). What do online complainers want? An examination of the justice motivations and the moral implications of vigilante and reparation schemas. *Journal of Business Ethics*, 160, 167-188.

Grönroos, Christian. (2007). Service management and marketing: customer management in service competition: John Wiley & Sons.

Hair Jr, Joe F, Matthews, Lucy M, Matthews, Ryan L, & Sarstedt, Marko. (2017). PLS-SEM or CB-SEM: updated guidelines on which method to use. *International Journal of Multivariate Data Analysis*, *I*(2), 107-123.

Hamzah, Muhammad Iskandar, Wahab, Siti Norida, Abd Rashid, Muhammad Hafiz, & Voon, Boo Ho. (2023). Switching intention, WOM and quality of public transport services: A case of the Kuala Lumpur conurbation. *Multimodal Transportation*, 2(3), 100082.

Harrison-Walker, L Jean. (2019a). The critical role of customer forgiveness in successful service recovery. *Journal of Business Research*, 95, 376-391.

Harrison-Walker, L Jean. (2019b). The effect of consumer emotions on outcome behaviors following service failure. *Journal of Services Marketing*, 33(3), 285-302.

Hassey, Roseann Viscomi. (2019). How brand personality and failure-type shape consumer forgiveness. *Journal of Product & Brand Management*.

He, Hongwei, & Harris, Lloyd. (2014). Moral disengagement of hotel guest negative WOM: moral identity centrality, moral awareness, and anger. *Annals of Tourism Research*, 45, 132-151.

Hearit, Keith Michael. (2006). Crisis management by apology: Corporate response to allegations of wrongdoing: Routledge.

Hur, Jung Yun Christine, & Jang, SooCheong Shawn. (2019). Is consumer forgiveness possible? Examining rumination and distraction in hotel service failures. *International Journal of Contemporary Hospitality Management*.

Jaroenwanit, Pensri, & Chueabunko, Arirat. (2015). The power of forgiveness toward repurchase intention. *BU Academic Review*, 14(2), 118-134.

Katamadze, Davit, & Katamadze, Guliko. (2023). Prospects for the formation of the transport and logistics hub of Georgia. *Access Journal*, *4*(1), 71-84.

Keaveney, Susan M. (1995). Customer switching behavior in service industries: An exploratory study. *Journal of marketing*, 59(2), 71-82.

Kennedy, Eric, & Guzmán, Francisco. (2021). No matter what you do, I still love you: an examination of consumer reaction to brand transgressions. *Journal of Product & Brand Management*, 30(4), 594-608.

Kenny, David A. (1988). Interpersonal perception: A social relations analysis. *Journal of social and personal relationships*, 5(2), 247-261.

Kim, Jong-Hyeong. (2019). Animosity and switching intention: moderating factors in the decision making of Chinese ethnic diners. *Cornell Hospitality Quarterly*, 60(2), 174-188.



Kim, Yungchul, Ho, Ting Hin, Tan, Lay Peng, & Casidy, Riza. (2023). Factors influencing consumer forgiveness: a systematic literature review and directions for future research. *Journal of Service Theory and Practice* (ahead-of-print).

Lin, Cheng-Yu, & Chou, En-Yi. (2022). Investigating the role of customer forgiveness following a double deviation. *Journal of Services Marketing*, *36*(8), 1042-1057.

Nordgren, Josefin, Pärson, Ida, & Hyllstam, Alice. (2017). Factors Influencing Consumer Forgiveness: A comparative study of two generational cohorts in a Swedish cultural context.

Olowogbon, Toyin Samuel, Fakayode, Segun B, & Luke, Adebisi Oloruntoba. (2024). Transportation and Economic Development: Advancing Technological Innovation and Sustainability in the Transportation Sector of a Developing Nation *Innovation, Entrepreneurship and the Informal Economy in Sub–Saharan Africa: A Sustainable Development Agenda* (pp. 197-216): Springer.

Özdemir, Neslişah. (2023). Systematic review on consumer forgiveness: Clarifying the domain and future research agenda. *Business & Management Studies: An International Journal*, 11(3), 1241-1259.

Qiu, Hongliang, Wang, Xiongzhi, Wei, Wei, Morrison, Alastair M, & Wu, Mao-Ying. (2023). Breaking bad: how anticipated emotions and perceived severity shape tourist civility? *Journal of Sustainable Tourism*, 31(10), 2291-2311.

Radu, Alexandru Gabriel, Arli, Denni, Surachartkumtonkun, Jiraporn, Weaven, Scott, & Wright, Owen. (2019). Empathy and apology: The effectiveness of recovery strategies. *Marketing Intelligence & Planning*.

Riaz, Zeeshan, & Khan, Muhammad Ishfaq. (2016a). Impact of service failure severity and agreeableness on consumer switchover intention. *Asia Pacific Journal of Marketing and Logistics*. Riaz, Zeeshan, & Khan, Muhammad Ishfaq. (2016b). Impact of service failure severity and agreeableness on consumer switchover intention: Mediating role of consumer forgiveness. *Asia Pacific Journal of Marketing and Logistics*.

Riaz, Zeeshan, & Khan, Muhammad Ishfaq. (2016c). Impact of service failure severity and agreeableness on consumer switchover intention: Mediating role of consumer forgiveness. *Asia Pacific Journal of Marketing and Logistics*, 28(3), 420-434.

Sakulsinlapakorn, Kongkidakarn, & Zhang, Jing. (2019). WHEN LOVE-BECOMES-HATE EFFECT HAPPENS: AN EMPIRICAL STUDY OF THE IMPACT OF BRAND FAILURE SEVERITY UPON CONSUMERS'NEGATIVE RESPONSES. *Academy of Marketing Studies Journal*, 23(1), 1-22.

Scher, Steven J, & Darley, John M. (1997). How effective are the things people say to apologize? Effects of the realization of the apology speech act. *Journal of psycholinguistic research*, 26(1), 127-140.

Sengupta, Aditi Sarkar, Stafford, Marla Royne, & Fox, Alexa K. (2024). Misery loves company: evaluation of negative e-WOM effects at the post-service recovery stage. *Journal of Service Theory and Practice*.



Septianto, Felix, Tjiptono, Fandy, & Kusumasondjaja, Sony. (2020). Anger punishes, compassion forgives: how discrete emotions mitigate double standards in consumer ethical judgment. *Journal of Retailing and Consumer Services*, 53, 101979.

Shih, Chuan-Feng, & Heng-Chiang, Huang. (2020). The way to reconstructing relationship: the characteristics and effects of consumer forgiveness in E-commerce. *Tai Da Guan Li Lun Cong*, 30(1), 201.

Shimul, Anwar Sadat, Faroque, Anisur R, & Cheah, Isaac. (2024). Does brand attachment protect consumer—brand relationships after brand misconduct in retail banking? *International Journal of Bank Marketing*, 42(2), 183-204.

Singhal, Shuchi, Krishna, Anupam, & Lazarus, Davis. (2013). Service failure magnitude and paradox: a banking perspective. *Journal of Relationship Marketing*, *12*(3), 191-203.

Smith, Amy K, Bolton, Ruth N, & Wagner, Janet. (1999). A model of customer satisfaction with service encounters involving failure and recovery. *Journal of marketing research*, *36*(3), 356-372. Soares, Raquel Reis, & Proença, João F. (2015). Does service failure context matter? Customers' response to service recovery. *Journal of Marketing Research and Case Studies*, *2015*, 1-11.

Sung, Billy, & Yih, Jennifer. (2019). The direct and indirect effects of anger and its cognitive appraisals in public relations incidents. *Asia Pacific Journal of Marketing and Logistics*.

Suri, Anshu, Huang, Bo, & Sénécal, Sylvain. (2019). I can forgive you, but I can't forgive the firm: An examination of service failures in the sharing economy. *Journal of Marketing Theory and Practice*, 27(4), 355-370.

Tan, Ruibin, Li, Yixiao, Yang, Shuiqing, Yan, Surong, & Lin, Kang. (2024). *Understanding Consumers' Negative Word-of-Mouth Intention in the Aftermath of AI-Based Service Failure Through Attribution Theory*. Paper presented at the Wuhan International Conference on E-business.

Tedeschi, James T, Norman, Nancy, & Schlenker, BR. (1985). The self and social life. *McGraw-Hill, USA*, 293, 322.

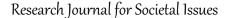
Tsai, Chia-Ching, Yang, Yung-Kai, & Cheng, Yu-Chi. (2014). Does relationship matter?—Customers' response to service failure. *Managing service quality*.

Tsarenko, Yelena, Strizhakova, Yuliya, & Otnes, Cele C. (2019). Reclaiming the future: Understanding customer forgiveness of service transgressions. *Journal of Service Research*, 22(2), 139-155.

Tsarenko, Yelena, & Tojib, Dewi. (2012). The role of personality characteristics and service failure severity in consumer forgiveness and service outcomes. *Journal of Marketing Management*, 28(9-10), 1217-1239.

Tsarenko, Yelena, & Tojib, Dewi. (2015). Consumers' forgiveness after brand transgression: the effect of the firm's corporate social responsibility and response. *Journal of Marketing Management*, 31(17-18), 1851-1877.

Wang, I-An, Chen, Pei-Chi, & Chi, Nai-Wen. (2023). Mitigating immediate and lagged effects of customer mistreatment on service failure and sabotage: Critical roles of service recovery behaviors. *Journal of Business Research*, 154, 113273.





Wardley, Marcus. (2022). Service recovery in unaffected consumers: evidence of a recovery paradox. *International Journal of Quality and Service Sciences*, 14(1), 121-132.

Wu, Hung Che, & Cheng, Ching Chan. (2018). An empirical analysis of tourists' switching intention: the case of Jiufen. *Journal of China Tourism Research*, 14(2), 193-220.

Youk, Sungbin, & Park, Hee Sun. (2023). Why scapegoating can ruin an apology: The mediated-moderation model of appropriate crisis response messages in the context of South Korea. *Frontiers in psychology, 13*, 1082152.

Yunus, Erlinda Nusron. (2023). Would compensation be necessary? The importance of service recovery strategy in e-retail delivery problems. *International Journal of Productivity and Performance Management*, 72(5), 1286-1303.